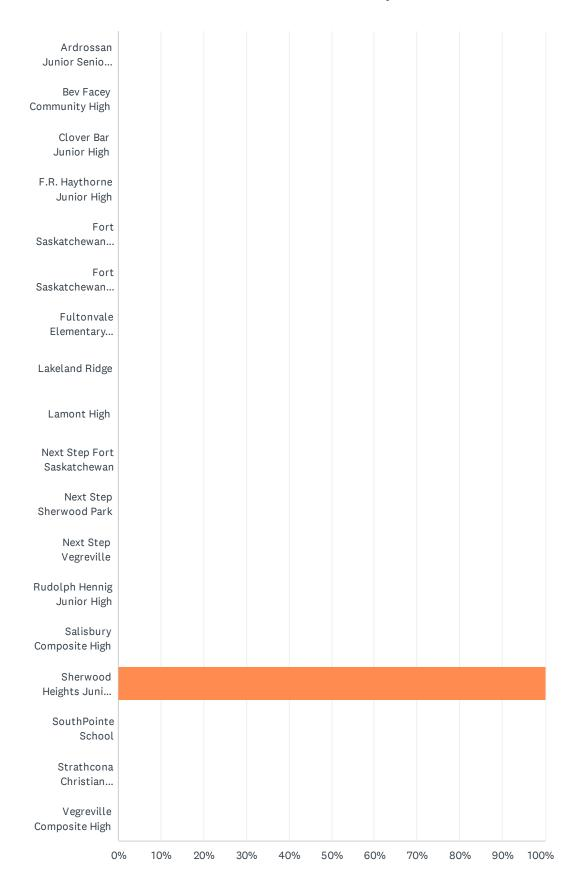
Q1 What school do you currently attend?

Answered: 182 Skipped: 0

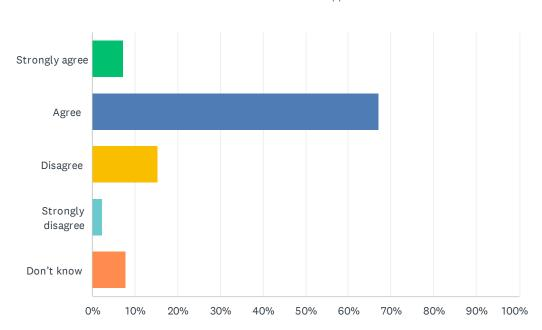


2023-24 EIPS Annual Feedback Survey: For Students

ANSWER CHOICES	RESPONSES	
Ardrossan Junior Senior High	0.00%	0
Bev Facey Community High	0.00%	0
Clover Bar Junior High	0.00%	0
F.R. Haythorne Junior High	0.00%	0
Fort Saskatchewan Christian	0.00%	0
Fort Saskatchewan High	0.00%	0
Fultonvale Elementary Junior High	0.00%	0
Lakeland Ridge	0.00%	0
Lamont High	0.00%	0
Next Step Fort Saskatchewan	0.00%	0
Next Step Sherwood Park	0.00%	0
Next Step Vegreville	0.00%	0
Rudolph Hennig Junior High	0.00%	0
Salisbury Composite High	0.00%	0
Sherwood Heights Junior High	100.00%	182
SouthPointe School	0.00%	0
Strathcona Christian Academy Secondary	0.00%	0
Vegreville Composite High	0.00%	0
TOTAL		182

Q2 At school, my individual learning needs are met.

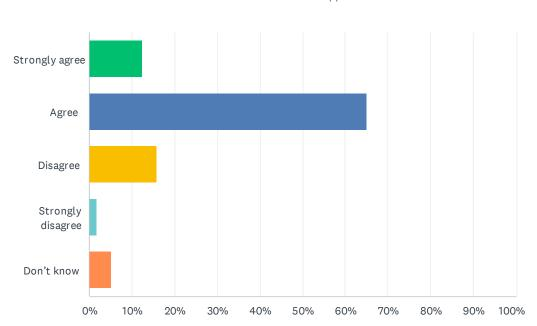




ANSWER CHOICES	RESPONSES	
Strongly agree	7.34%	13
Agree	67.23%	119
Disagree	15.25%	27
Strongly disagree	2.26%	4
Don't know	7.91%	14
TOTAL		177

Q3 At school, I'm encouraged to do my best.

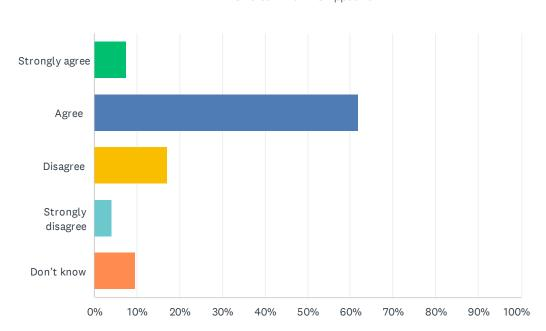




ANSWER CHOICES	RESPONSES	
Strongly agree	12.43%	22
Agree	64.97%	115
Disagree	15.82%	28
Strongly disagree	1.69%	3
Don't know	5.08%	9
TOTAL		177

Q4 I'm demonstrating growth in literacy.

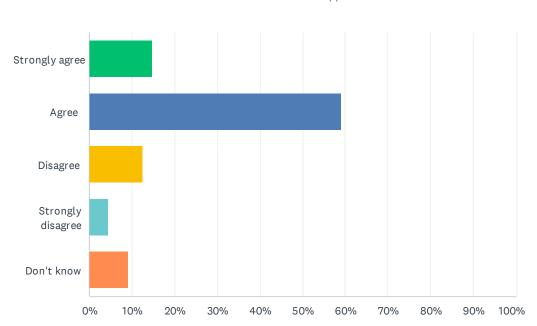
Answered: 176 Skipped: 6



ANSWER CHOICES	RESPONSES	
Strongly agree	7.39%	13
Agree	61.93%	109
Disagree	17.05%	30
Strongly disagree	3.98%	7
Don't know	9.66%	17
TOTAL		176

Q5 I'm demonstrating growth in numeracy.

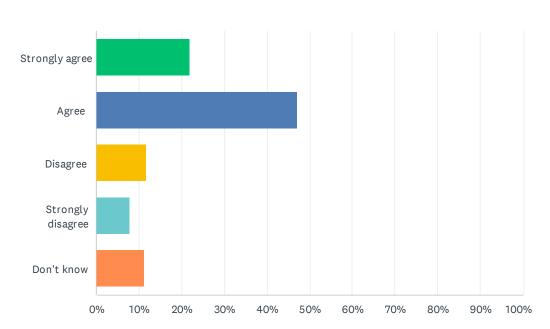




ANSWER CHOICES	RESPONSES	
Strongly agree	14.77%	26
Agree	59.09%	104
Disagree	12.50%	22
Strongly disagree	4.55%	8
Don't know	9.09%	16
TOTAL		176

Q6 I have an understanding of First Nations, Métis and Inuit culture and history.

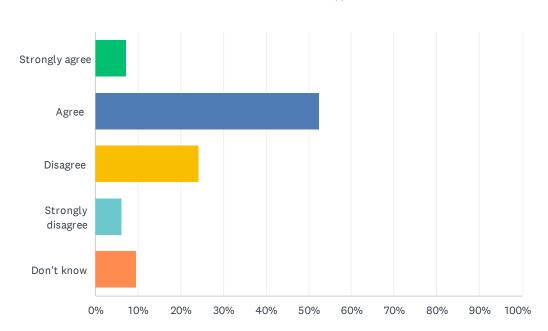




ANSWER CHOICES	RESPONSES	
Strongly agree	21.91%	39
Agree	47.19%	84
Disagree	11.80%	21
Strongly disagree	7.87%	14
Don't know	11.24%	20
TOTAL		178

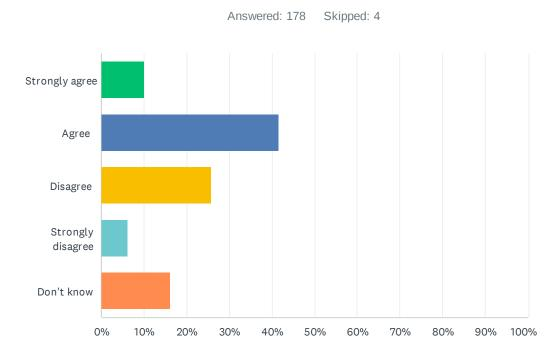
Q7 I'm learning the knowledge, skills and attitudes necessary to be successful in life.





ANSWER CHOICES	RESPONSES	
Strongly agree	7.34%	13
Agree	52.54%	93
Disagree	24.29%	43
Strongly disagree	6.21%	11
Don't know	9.60%	17
TOTAL		177

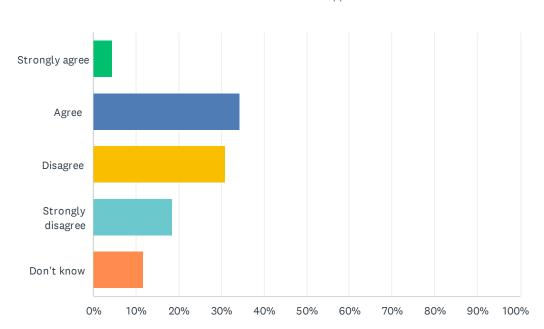
Q8 I feel supported by my school as I prepare for life beyond high school.



ANSWER CHOICES	RESPONSES	
Strongly agree	10.11%	18
Agree	41.57%	74
Disagree	25.84%	46
Strongly disagree	6.18%	11
Don't know	16.29%	29
TOTAL		178

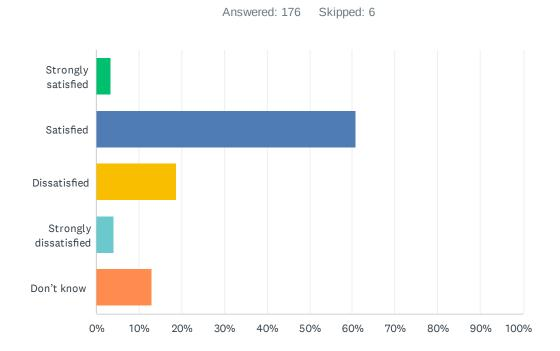
Q9 I find my school work interesting and am engaged in my learning.





ANSWER CHOICES	RESPONSES	
Strongly agree	4.49%	8
Agree	34.27%	61
Disagree	30.90%	55
Strongly disagree	18.54%	33
Don't know	11.80%	21
TOTAL	1	.78

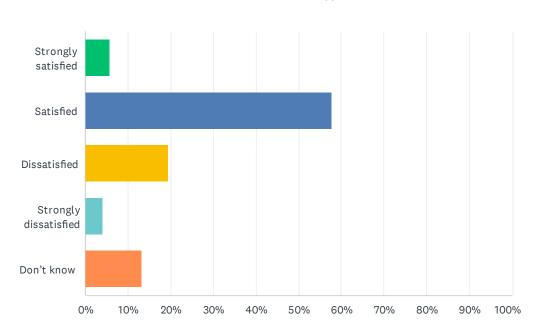
Q10 How satisfied are you with the quality of education you're receiving at your school?



ANSWER CHOICES	RESPONSES	
Strongly satisfied	3.41%	6
Satisfied	60.80%	107
Dissatisfied	18.75%	33
Strongly dissatisfied	3.98%	7
Don't know	13.07%	23
TOTAL		176

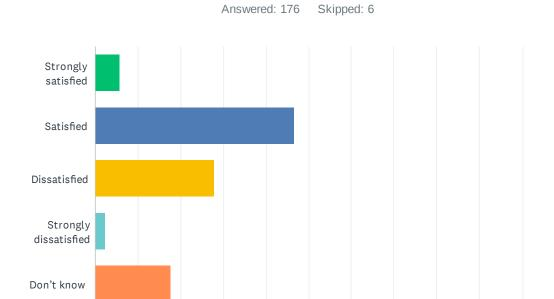
Q11 How satisfied are you with the quality of teaching you're receiving?





ANSWER CHOICES	RESPONSES	
Strongly satisfied	5.71%	10
Satisfied	57.71%	101
Dissatisfied	19.43%	34
Strongly dissatisfied	4.00%	7
Don't know	13.14%	23
TOTAL		175

Q12 How satisfied are you with the leadership at your school?



0%

10%

20%

30%

40%

50%

60%

70%

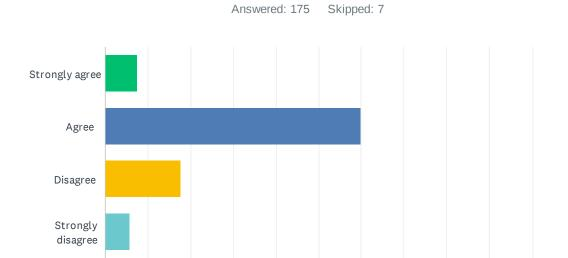
80%

90%

100%

ANSWER CHOICES	RESPONSES	
Strongly satisfied	5.68%	10
Satisfied	46.59%	82
Dissatisfied	27.84%	49
Strongly dissatisfied	2.27%	4
Don't know	17.61%	31
TOTAL		176

Q13 My school encourages students to be responsible, respectful and engaged citizens.



Don't know

0%

10%

20%

30%

40%

50%

60%

70%

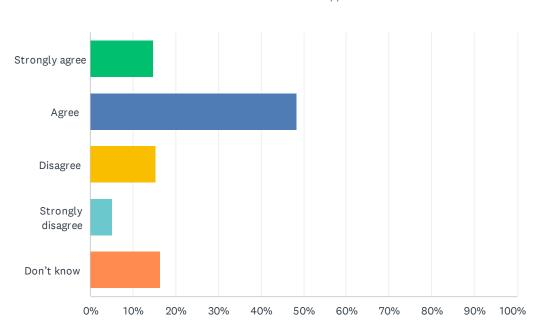
80%

ANSWER CHOICES	RESPONSES	
Strongly agree	7.43%	13
Agree	60.00%	105
Disagree	17.71%	31
Strongly disagree	5.71%	10
Don't know	9.14%	16
TOTAL		175

90% 100%

Q14 The staff at my school care about me.

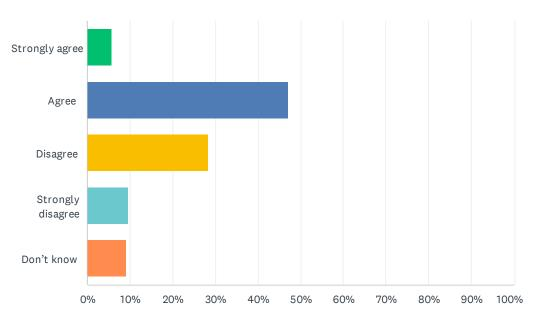




ANSWER CHOICES	RESPONSES	
Strongly agree	14.77%	26
Agree	48.30%	85
Disagree	15.34%	27
Strongly disagree	5.11%	9
Don't know	16.48%	29
TOTAL		176

Q15 My school expects students to behave responsibly, and if not, they're dealt with fairly.

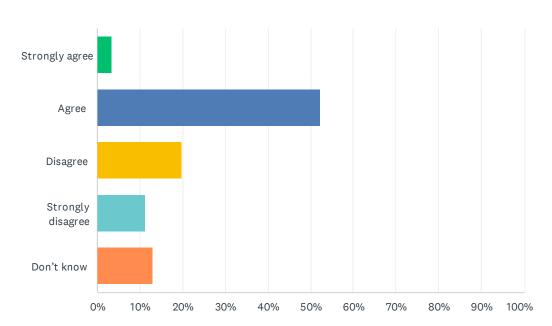




ANSWER CHOICES	RESPONSES	
Strongly agree	5.68%	10
Agree	47.16%	83
Disagree	28.41%	50
Strongly disagree	9.66%	17
Don't know	9.09%	16
TOTAL		176

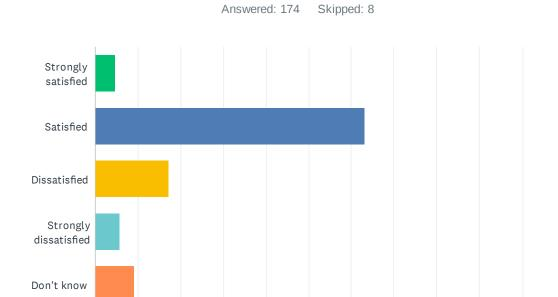
Q16 My school is safe.

Answered: 176 Skipped: 6



ANSWER CHOICES	RESPONSES	
Strongly agree	3.41%	6
Agree	52.27%	92
Disagree	19.89%	35
Strongly disagree	11.36%	20
Don't know	13.07%	23
TOTAL		176

Q17 How satisfied are you with the resources available to support your learning?



0%

10%

20%

30%

40%

50%

60%

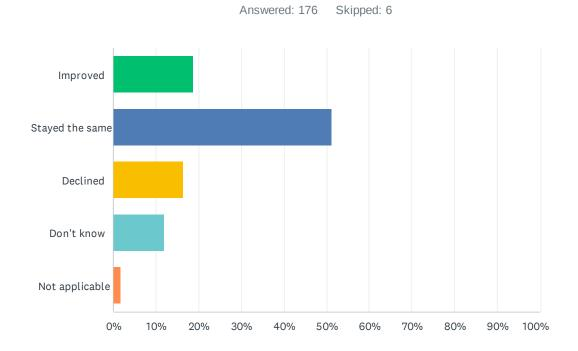
70%

80%

90% 100%

ANSWER CHOICES	RESPONSES	
Strongly satisfied	4.60%	8
Satisfied	63.22%	110
Dissatisfied	17.24%	30
Strongly dissatisfied	5.75%	10
Don't know	9.20%	16
TOTAL		174

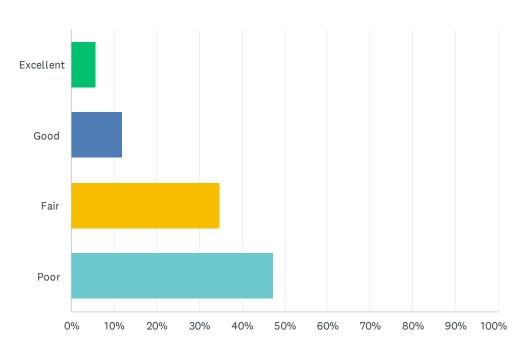
Q18 In your opinion, has the quality of education you've experienced improved, stayed the same or declined in the past three years?



ANSWER CHOICES	RESPONSES	
Improved	18.75%	33
Stayed the same	51.14%	90
Declined	16.48%	29
Don't know	11.93%	21
Not applicable	1.70%	3
TOTAL		176

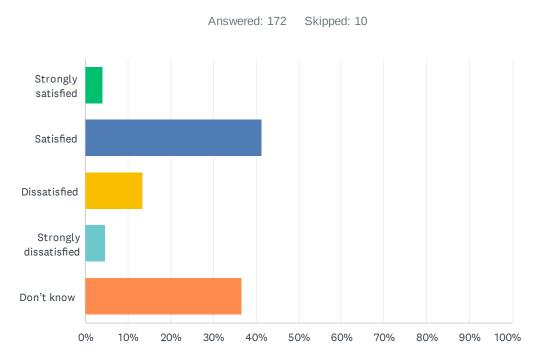
Q19 How do you rate the physical condition of your school?





ANSWER CHOICES	RESPONSES	
Excellent	5.71%	10
Good	12.00%	21
Fair	34.86%	61
Poor	47.43%	83
TOTAL		175

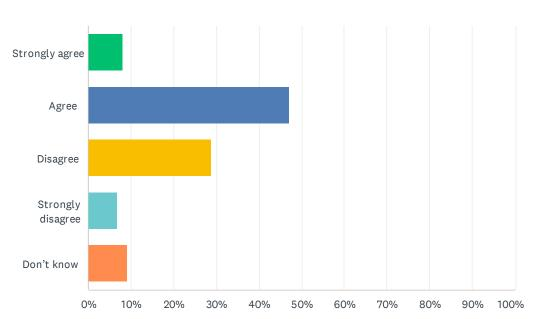
Q20 How satisfied are you with the opportunities provided for your parents and caregivers to be involved in your education? Refer to the EIPS Parent Engagement overview for examples of involvement and engagement opportunities that help support student success.



ANSWER CHOICES	RESPONSES
Strongly satisfied	4.07%
Satisfied	41.28% 71
Dissatisfied	13.37% 23
Strongly dissatisfied	4.65% 8
Don't know	36.63% 63
TOTAL	172

Q21 Teachers keep me informed about my progress and achievement in my courses.

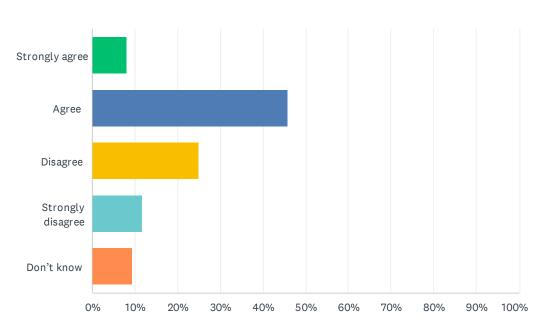




ANSWER CHOICES	RESPONSES	
Strongly agree	8.05%	14
Agree	47.13%	82
Disagree	28.74%	50
Strongly disagree	6.90%	12
Don't know	9.20%	16
TOTAL		174

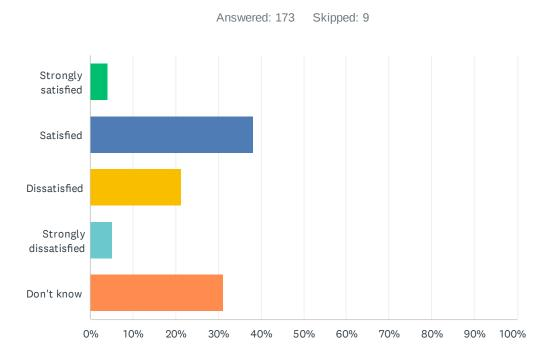
Q22 I can openly and honestly communicate with teachers, staff and students at my school.





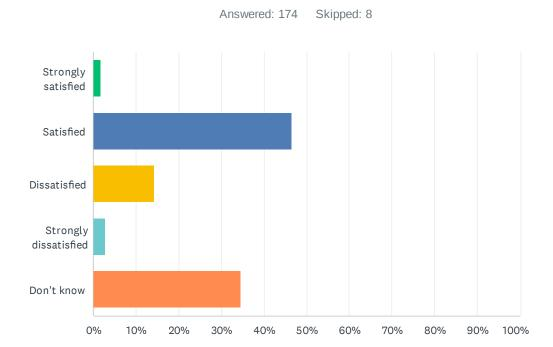
ANSWER CHOICES	RESPONSES	
Strongly agree	8.14%	14
Agree	45.93%	79
Disagree	25.00%	43
Strongly disagree	11.63%	20
Don't know	9.30%	16
TOTAL		172

Q23 How satisfied are you with the Division's commitment to engaging stakeholders—including students—about matters that affect decision-making and public education?



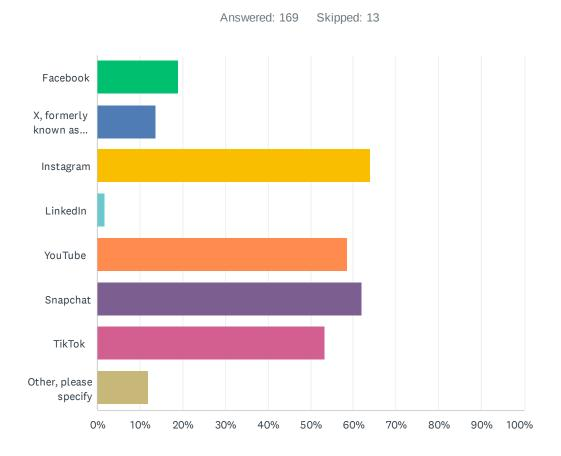
ANSWER CHOICES	RESPONSES	
Strongly satisfied	4.05%	7
Satisfied	38.15%	6
Dissatisfied	21.39%	7
Strongly dissatisfied	5.20%	9
Don't know	31.21%	4
TOTAL	17:	3

Q24 How satisfied are you with the Division's commitment to advocating for public education?



ANSWER CHOICES	RESPONSES	
Strongly satisfied	1.72%	3
Satisfied	46.55%	81
Dissatisfied	14.37%	25
Strongly dissatisfied	2.87%	5
Don't know	34.48%	60
TOTAL		174

Q25 The Division and schools often share news and information on social media. Which of the following social media platforms do you use? Check all that apply.



ANSWER CHOICES	RESPONSES	
Facebook	18.93%	32
X, formerly known as Twitter	13.61%	23
Instagram	63.91%	108
LinkedIn	1.78%	3
YouTube	58.58%	99
Snapchat	62.13%	105
TikTok	53.25%	90
Other, please specify	11.83%	20
Total Respondents: 169		

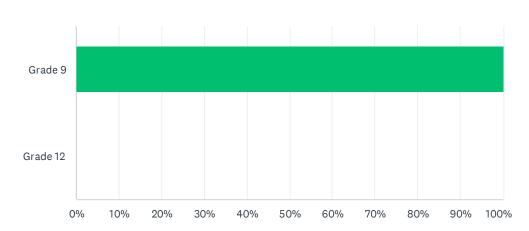
#	OTHER, PLEASE SPECIFY	DATE
1	Pinterest.	3/21/2024 1:37 PM
2	none	3/21/2024 1:36 PM

2023-24 EIPS Annual Feedback Survey: For Students

3	none	3/21/2024 1:32 PM
4	discord	3/21/2024 1:31 PM
5	whatsapp	3/21/2024 1:26 PM
6	VSCO	3/18/2024 9:47 AM
7	reddit dot com	3/18/2024 9:46 AM
8	VSCO	3/18/2024 9:46 AM
9	none	3/18/2024 9:46 AM
10	nothing	3/14/2024 2:38 PM
11	none,thankfully	3/13/2024 1:31 PM
12	roblox!	3/13/2024 1:30 PM
13	fortnite	3/13/2024 1:29 PM
14	None I'm normal	3/13/2024 12:11 PM
15	instagram	3/12/2024 1:29 PM
16	VSCO	3/12/2024 1:29 PM
17	website	3/11/2024 2:35 PM
18	None	3/11/2024 2:32 PM
19	none	3/11/2024 2:31 PM
20	The school website.	3/11/2024 2:30 PM

Q26 What grade are you currently in?

Answered: 175 Skipped: 7



ANSWER CHOICES	RESPONSES	
Grade 9	100.00%	175
Grade 12	0.00%	0
TOTAL		175