We Have eBooks!! How to Instructions ...

Read eBooks on a smartphone

First download Destiny Quest App



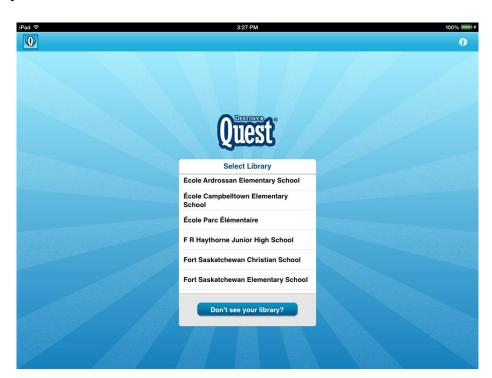
Then download Follett Enlight K-12 Edition digital reader



Open Destiny Quest app, enter the URL address for Destiny & Connect



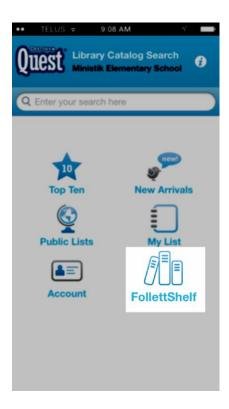
Select your school from the list



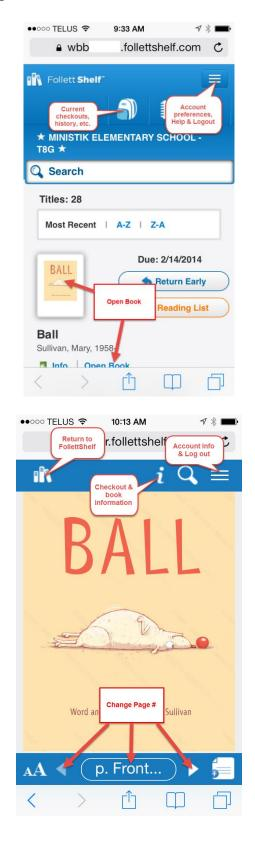
Enter your Destiny username/password then Log in, if you don't have an account speak with your school library staff



Quest allows you to search for all books in your school library, view your checkouts, fines & holds (optional) and search for eBooks on FollettShelf (the virtual library shelf). To find eBooks click on FollettShelf link



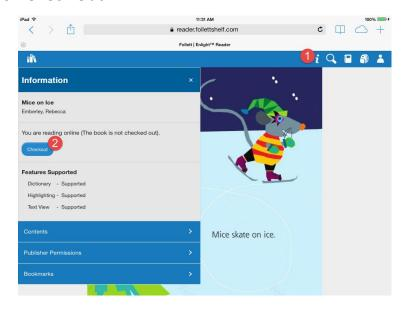
FollettShelf will open in the phone's browser. Select the book cover or Open Book to begin reading.



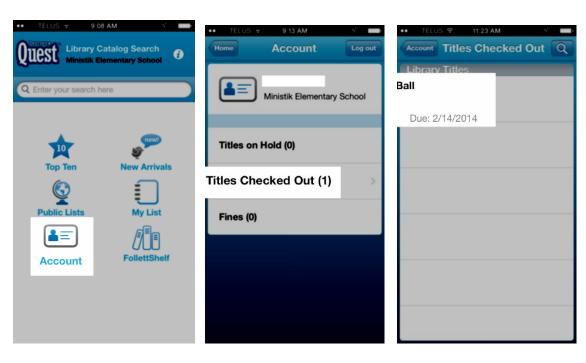
Do you need to check out the eBook? Only if you wish to continue reading at a later time.

How do you check out the eBook?

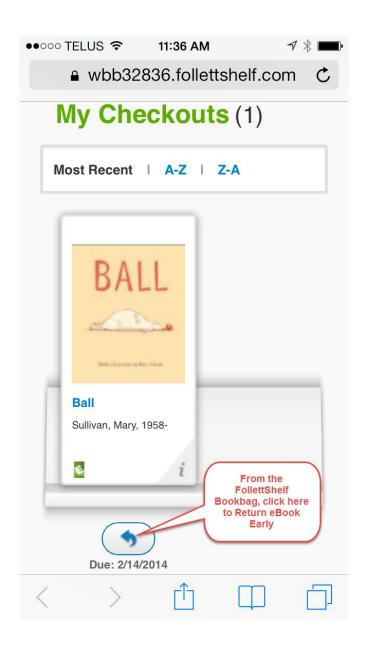
- click on the 'i'
- click on Check Out



Okay, I've closed the eBook how do I open it again?
Log in to Destiny Quest app, click on Account>Titles Checked out>Title

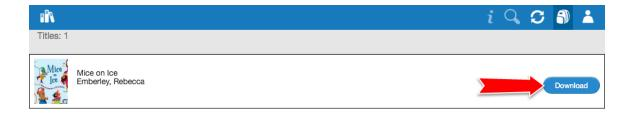


EBooks return to the virtual shelf on their own. Can I return the eBook early? Yes, log into Destiny Quest app>click on FollettShelf then Bookbag



How do I read the eBook offline? To continue reading an eBook when internet services are not available, you need to download the eBook. Log into Follett Enlight K-12 Edition digital reader app using your Destiny Quest username & password.





**Note: to Return Early you must move the eBook back Online

